Singing Arrow Community Center

Administrative Amendment Request Project # PR-2018-001760

Contact: Nilo Salgado-Fernandez, 924-3630, nsalgado-

fernandez@cabq.gov

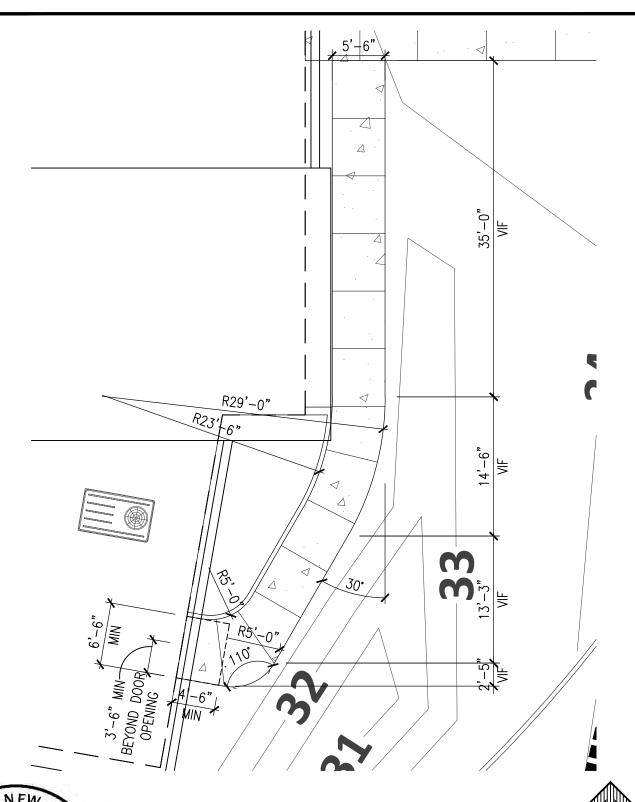
	Transportation Development Comments:						
	COMMENT	RESPONSE					
1	Provide a turning template exhibit for the Refuse truck traversing around semi-circular island to ensure there will be no damage to Island infrastructure which includes site lighting, curb and gutter, the top surface of the Island and outer curbing parameters. Providing a typical section of the semi-circular will answer a lot of my concerns.	Per DPM Section 7-4(K)(17).3, "Where the aisles will function for deliveries by larger trucks, refuse, and/or fire vehicles, a					
	Will the new location of refuse container encroach into driving aisle? Please verify and dimension the outer edge of the refuse container and parking stall opposite to the container to determine the clearance/spacing of drive aisle.	refuse enclosure. Drive aisle remains 24'-0" wide, as was included on approved Site Plan. 24'-0" dimension was include on the AS102 Site Plan that we submitted. See highlighted dimension on attached plan.					
3	You have stated in modifying curb! So, provide detail on the curb modification since sheet AS502/B5, C5, E4) have not been provided. On island curbing are you providing concrete behind header curb to enforce the structural integrity?	The updated Sheet AS501 and Sheet AS502 have been provided with all curb details.					
	Paint the proposed bollards yellow.	See attached sketch, Enlarged Refuse Enclosure Plan. This had been issued to Contractor as ASI #31 Rev, to call for bollards by refuse enclosure to be painted traffic yellow.					
	Please coordinate Zoning on the changes to the required parking calculations.	The minimum parking requirements are exceed by a factor of 2. Only 30 parking spaces are required, and 67 parking spaces are provided.					
6	The sidewalk modification will need to meet the minimum grades for ADA accessibility of 2% grades (verify).	I have issued ASI #29 Rev (attached) to the Contractor noting that all ADA requirements must be met, including cross slope of 2%.					
7	Proposed landscaping at ADA parking Stalls: Verify that any type of proposed landscaping will not obstruct sight distance adjacent to the relocated Refuse container.	All of the shrubs provided in the triangular shaped planting area adjacent to the refuse enclosure are thread grass (TG on 101). Thread grass grows to 18" tall. All Sight lines will not be obscured by plants and trees provided per IDO requirements Sight lines required by IDO at entry driveway are shown on AS101. I have added note provided by Nilo to AS101: "Landscaping and signage will not interfere with clear sight requirements. Therefore, signs, walls, trees, and shrubbery between 3 and 8 feet tall (as measured from the gutter pan) will not be acceptable in the clear sight triangle."					
8	(IF APPLICABLE): Provide signage detail and dimension if they have not already been provided.	Provided on details sheets AS501 and AS502					
9	Provide curb detail on the detail sheet. For the sidewalk detail, call out a maximum 2% slope.	Provided with Site Details on Sheets AS501 and AS502. Most of the sidewalks and pedestrian pathways around the site are existing to remain, and are outside the scope of our project. All new sidewalks reference the City Standard Details.					

1	Call out any bollards, parking bumpers and handicapped signage on the plans as applicable.	All bollards, and handicapped signage called out on AS102 in Sheet Keynotes. Parking bumpers shown typical at all parking spaces, but not called out by Sheet Keynote, to maintain clarity of drawings. Parking bumper detail provided at E4/AS501. Only the bollards immediately adjacent the refuse enclosure are changed as part of this Administrative Amendment.
1	1 Motorcycle parking stalls: Label stalls MC.	The motorcycle spaces are unchanged as part of this Administrative Amendment. Per DPM Section 7-4(K)(3).3, motorcycle spaces shall be designate with a posted upright sign, either free standing or wall mounted. Each sign shall be no smaller than 12" x 18" and shall have its lower edge no less than 4'-0" above grade. Signs are called out per Seet Keynote 47 on AS102.

220 gold avenue sw, albuquerque, nm 87102 505.842.1278 fax 505.766.9269

ARCHITECT'S SUPPLEMENTAL INSTRUCTIONS

	X OWNER X ARCHITECT X C	ONTRACTOR FIELD 01	THER				
PROJECT	T: Singing Arrow Community Center 13200 Wenonah Ave SE	ASI Number: 29 Rev					
	Albuquerque, NM 87123	DATE: March 22, 2021					
OWNER:	COA Family & Community Services Department	ARCHITECT'S PROJECT NO: SACC					
3	Veil Construction 344 Princeton NE Ibuquerque, NM 87107-2014	CONTRACT FOR: CONS	STRUCTION				
Contract Dinstructions	shall be carried out in accordance with the following Documents without change in Contract Sum or Contract, indicate your acceptance of these instructions for me and return a copy to the Architect.	act Time. Prior to proceeding in acco	ordance with these				
DESCRI	PTION						
	#054, it was determined that exterior door 121 If anchoring of the door for better strength and		to allow for				
	ure concrete walkway outside of door 121B to sketch, SK#A.	meet all ADA accessibility require	ements per				
	**Note: Concrete walkway must meet the minimum grade requirements for ADA accessibility. Cross slope of path to be not steeper than 1:48 (2%).						
ATTACH - SK#	IMENTS A: AS102 Partial Enlarged Site Plan						
ISSUI		EPTED BY:					
	Architect	Contractor	Date				





SCALE: 1" = 10'-0"



CHERRY/SEE/REAMES ARCHITECTS, PC 220 gold avenue sw albuquerque, nm 87102 505 - 842 - 1278 fax 505 - 766 - 9269

220 gold avenue sw, albuquerque, nm 87102 505.842.1278 fax 505.766.9269

ARCHITECT'S SUPPLEMENTAL INSTRUCTIONS

		X OWNER	X ARCHITECT	X CONTRA	ACTOR	FIELD	OTHE	:R
PROJE	СТ:	Singing Arrow	ter AS	er ASI Number: 31 Rev DATE: March 24, 2021				
		Albuquerque, NI	DA					
OWNER	₹:	COA Family & Community Services Department			ARCHITECT'S PROJECT NO: SACC			
то:	TO: Weil Construction CONTRACT FOR: CONSTRUCTION 3344 Princeton NE Albuquerque, NM 87107-2014					RUCTION		
Contraction Contraction	t Docum ons, indi	ents without change	cordance with the form in Contract Sum or e of these instruction rchitect.	r Contract Time	e. Prior to	o proceeding	in accorda	ince with these
DESC	RIPTIO	N						
Per comments received from COA Transportation Review, new bollards by refuse enclosure to be painted "Traffic Yellow".								
See revised Refuse Enclosure Enlarged Plan, attached for more information.								
	CHMEN sed Ref	I TS use Enclosure Pla	an					
ISS	SUED B	y: Rebekah C	. Bellum	ACCEPTE	D BY-			

Architect

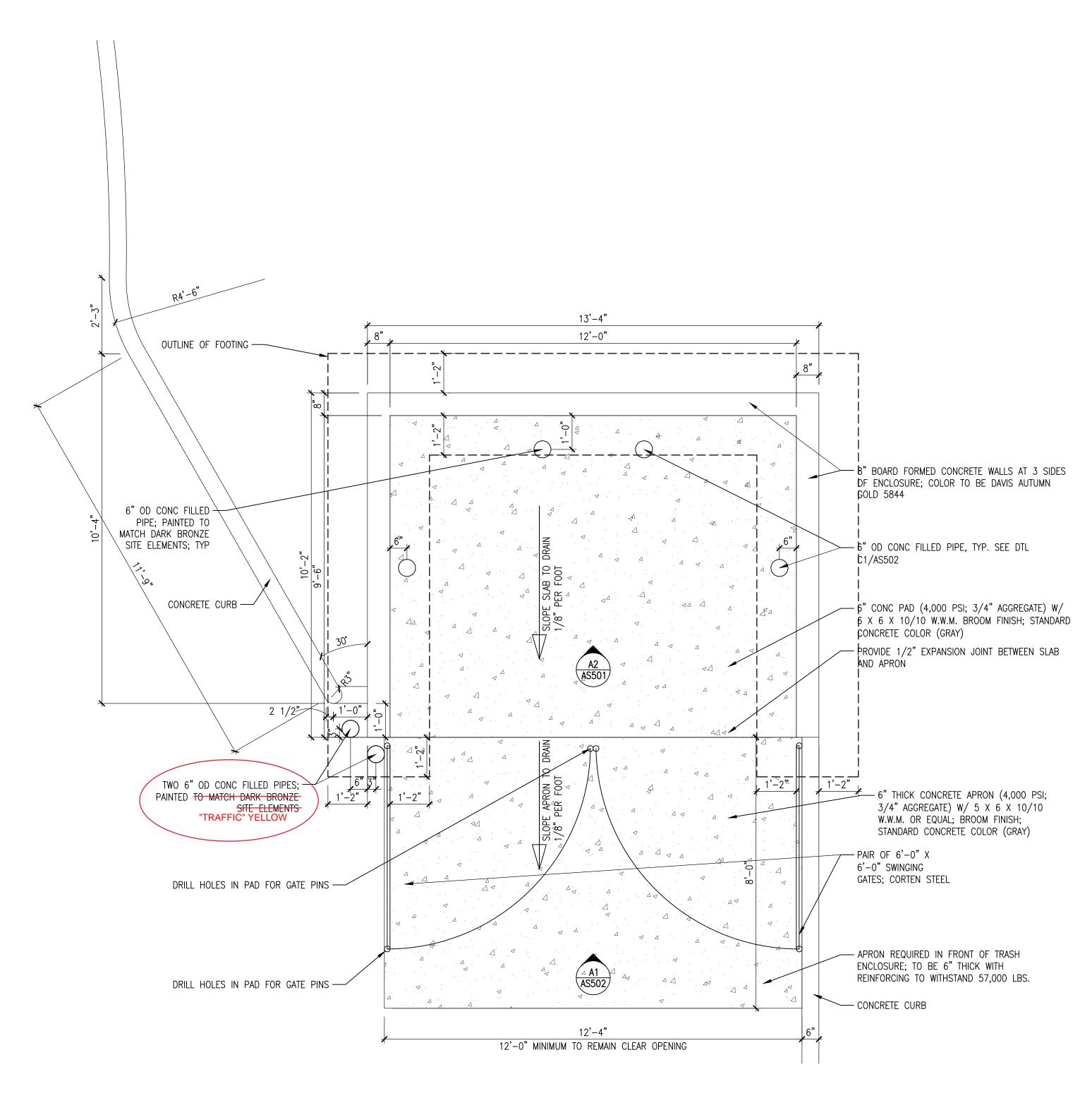
Contractor

Date

ASI #31 MCR #020
AS501 / SITE DETAILS

ASI #31 MCR #020

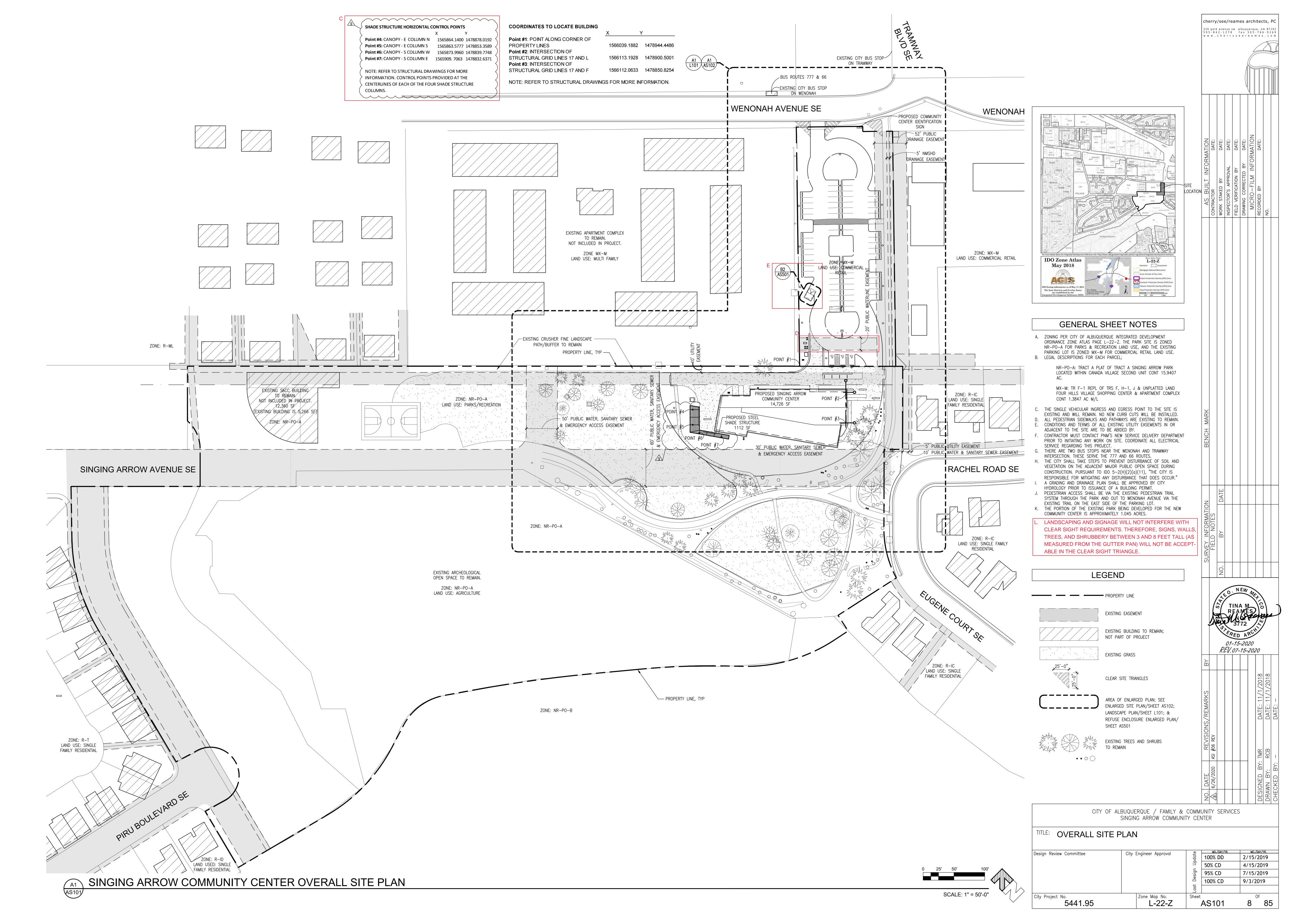
SKETCH B

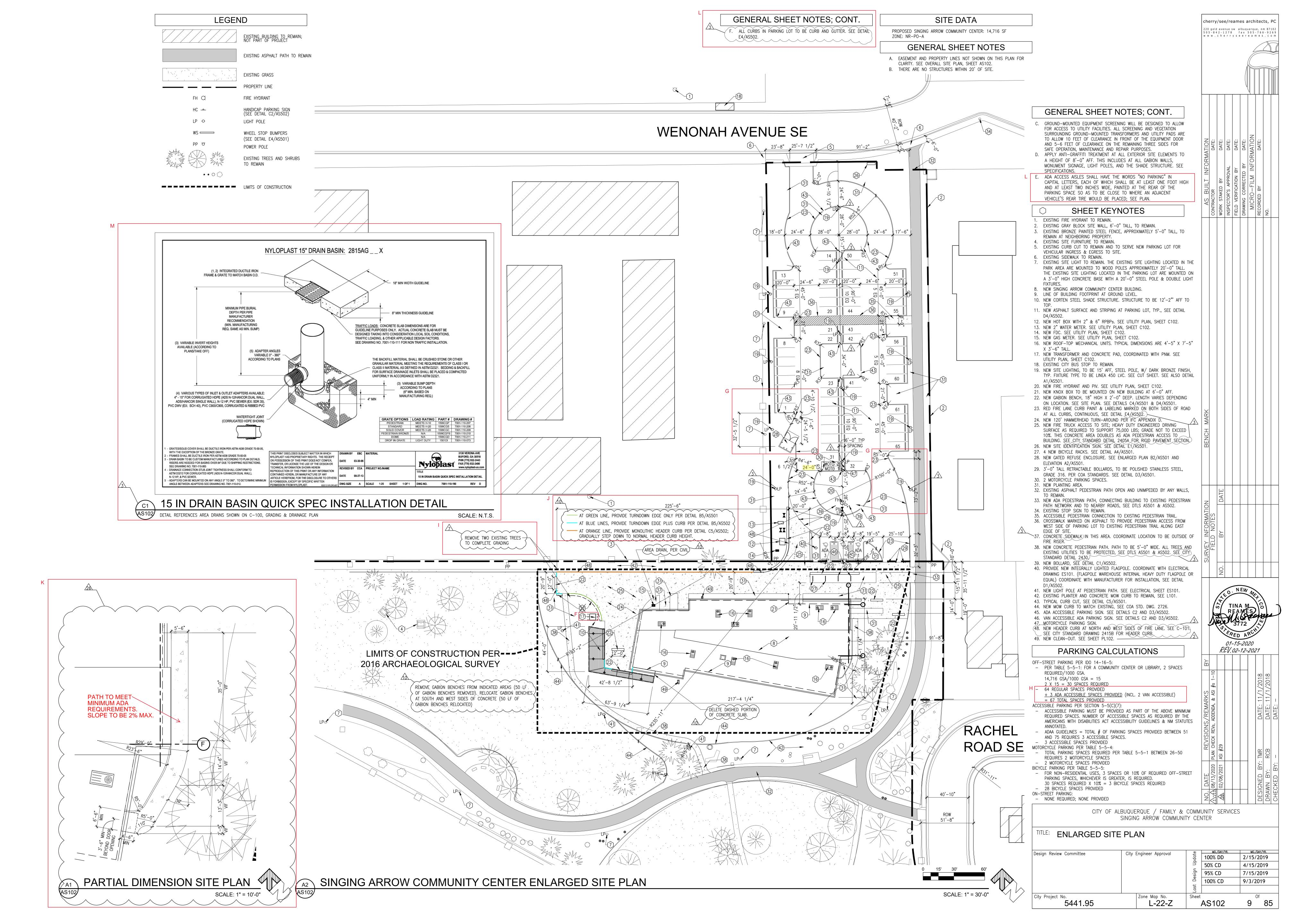


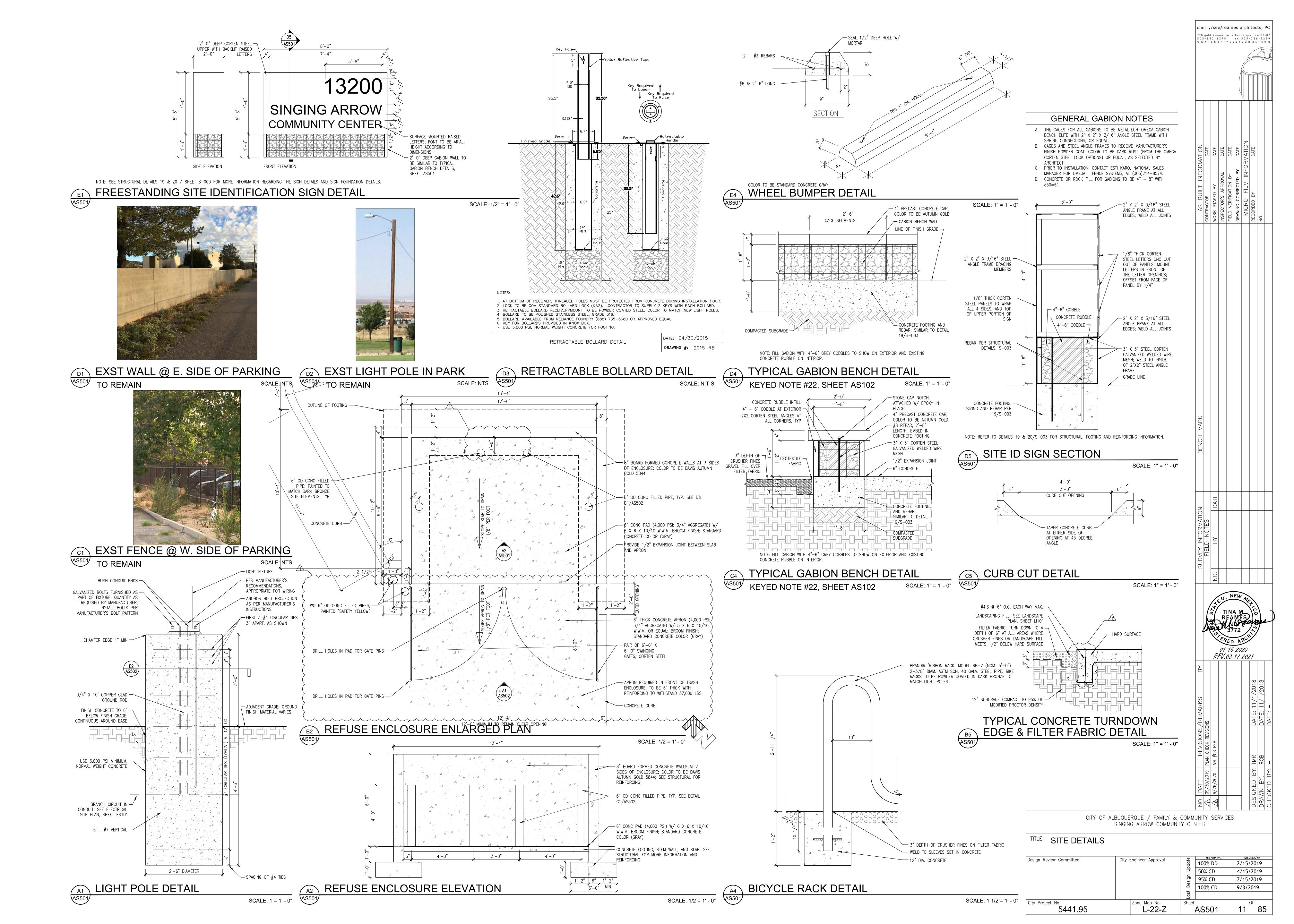
REFUSE ENCLOSURE ENLARGED PLAN REVISED

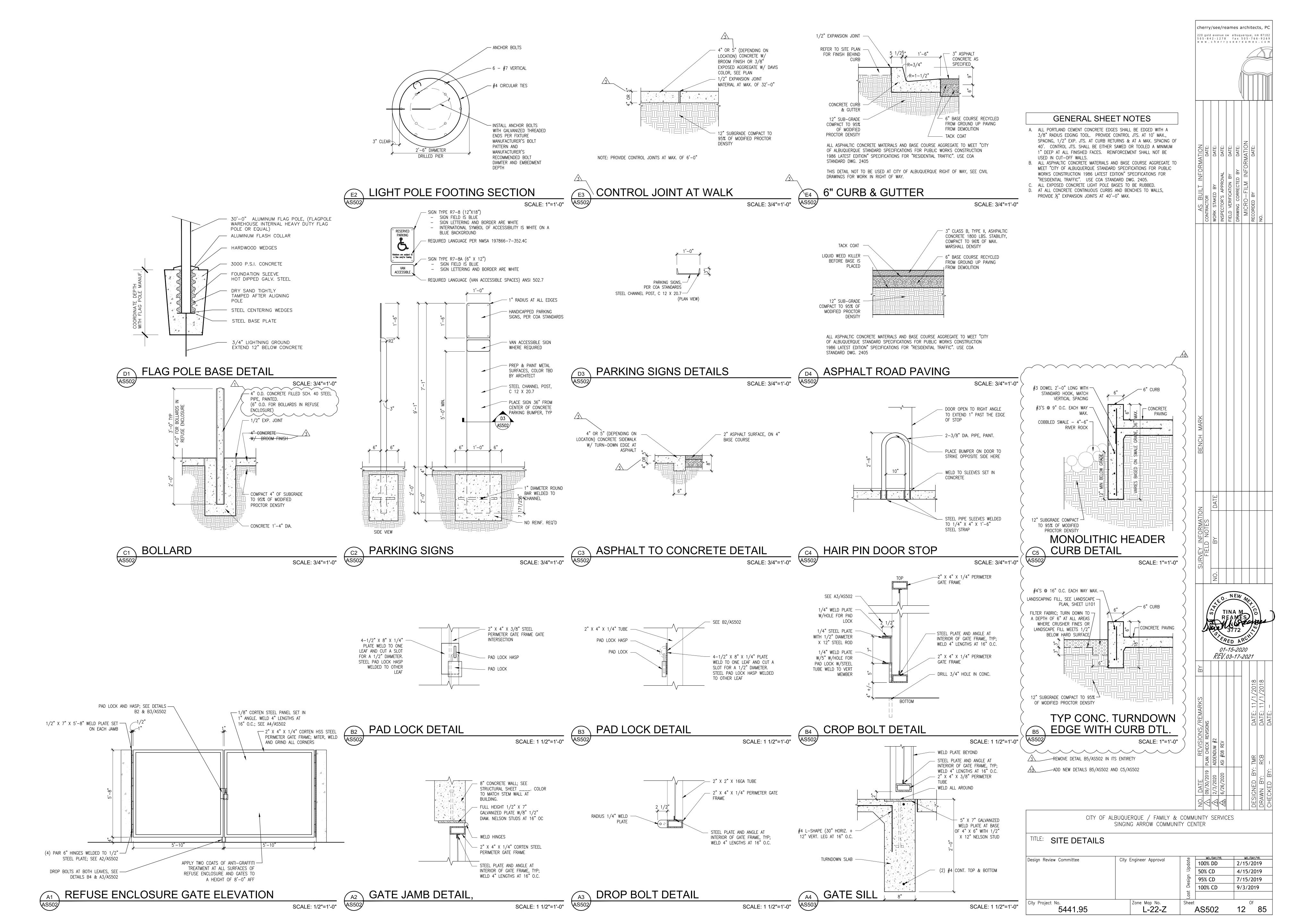
REVISED SCALE: 1/2"=1'-0"

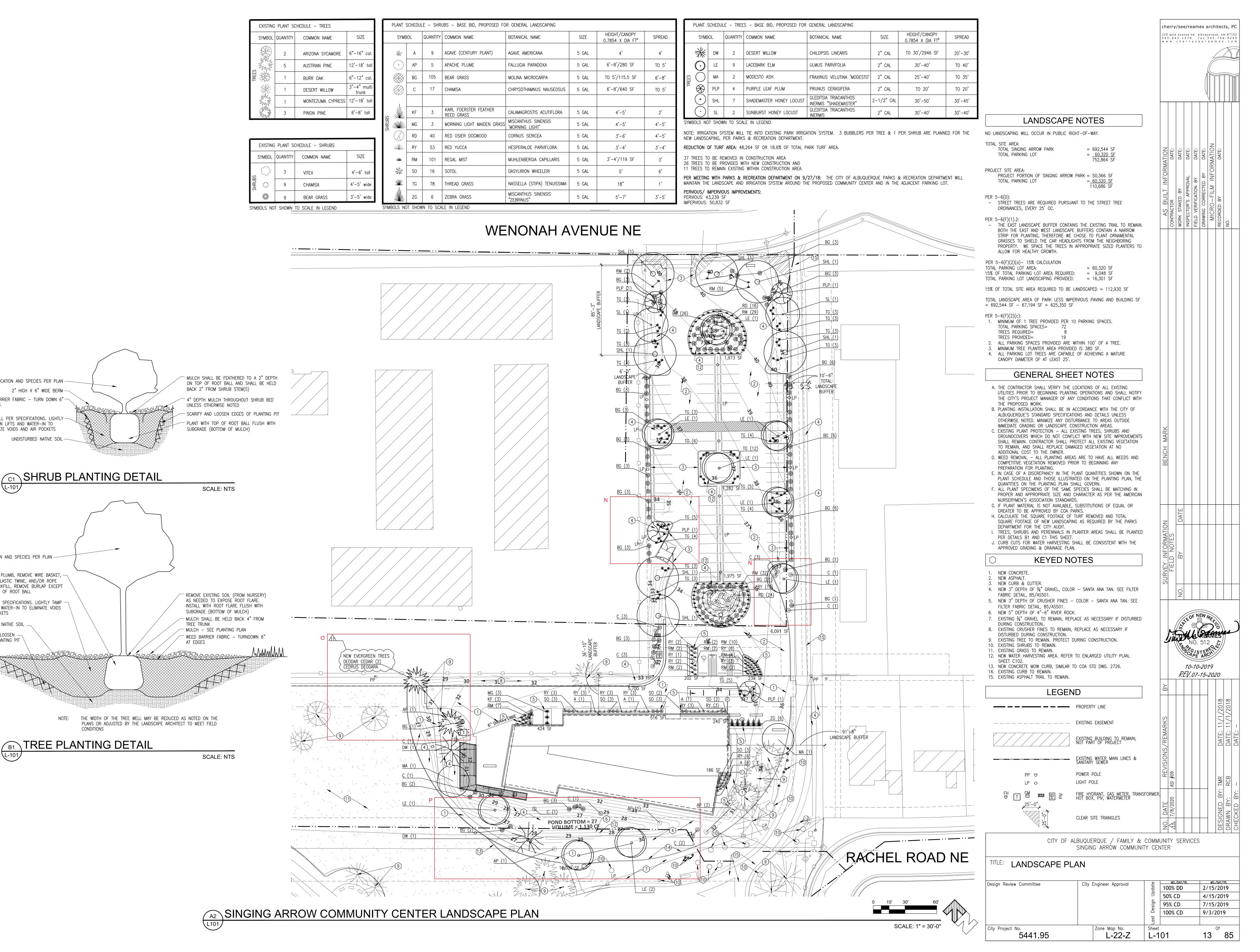












SHRUB LOCATION AND SPECIES PER PLAN —

WEED BARRIER FABRIC - TURN DOWN 6"-

BACKFILL PER SPECIFICATIONS. LIGHTLY —

TAMP IN LIFTS AND WATER-IN TO

ELIMINATE VOIDS AND AIR POCKETS

TREE LOCATION AND SPECIES PER PLAN —

INSTALL TREE PLUMB, REMOVE WIRE BASKET,

PRIOR TO BACKFILL. REMOVE BURLAP EXCEPT

BACKFILL PER SPECIFICATIONS. LIGHTLY TAMP -

IN LIFTS AND WATER-IN TO ELIMINATE VOIDS

WOOD BOX, PLASTIC TWINE, AND/OR ROPE

FROM BOTTOM OF ROOT BALL

UNDISTURBED NATIVE SOIL _

SCARIFY AND LOOSEN -

EDGES OF PLANTING PIT

AND AIR POCKETS

AT EDGES

2" HIGH X 6" WIDE BERM —

UNDISTURBED NATIVE SOIL